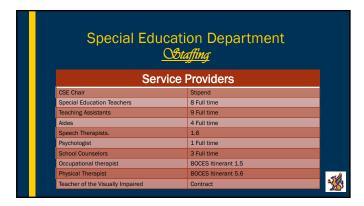
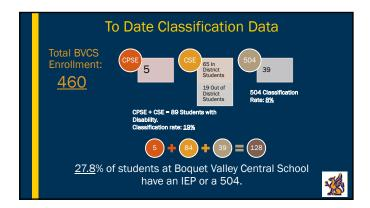
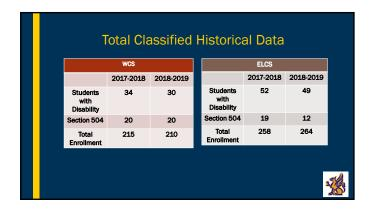


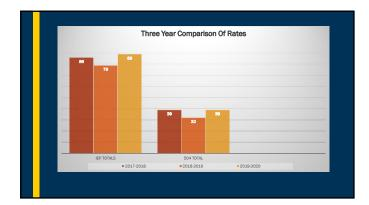
	Data Reporting Responsibilities					
Special Education Department	State Performance Indicators. State Performance Indicators. The Individuals with Dushblittes Education on have in place 5 State Performance Plant (SPP) that it is place 5 State Performance Plant (SPP) that it is place 5 State Performance Plant (SPP) that it is place 5 State Performance Plant (SPP) that our of the plant (SPP) is placed by the plant (SPP) and the plant (SPP) that it is place 5 State Performance Plant (SPP) that it is place 5 State Plant (SPP) that it is plant (SPP) that (SPP) th	NSY Data Collections VI. I Practiced old countrace/orthology VI. Practiced old countrace/orthology VII. Practiced old countrace/orthology VII. School age by disability/reace/blackiny VII. School age by disability/reace/blackiny VII. School age by disability/reace/blackiny VII. Ortholog Practiced Principles VII. Ortholog Practiced Principles VII. Ortholog Practiced VII. I School age cuiting VIII. I School age cuit				

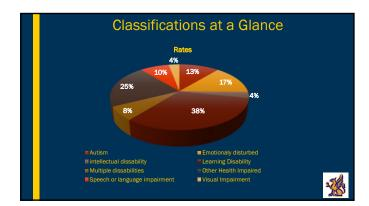


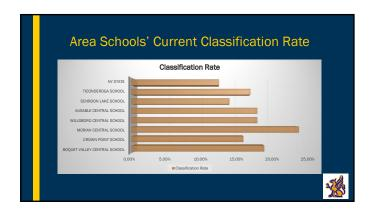












Ι,	Fina	an	ces	
<u> </u>	STAC: System to Track and Account for Children		Federal Allocations for Special Education	
	2019-2020 Extended School Year: Reimbursement \$20,533.70 Our cost: \$6,676.42. aid given on transportation (80%) aid given for tuition (80%) State determines threshold Anything over that is aid able		IDEA authorizes grants to states for Students with Disabilities Section 611 & 619 Grants are used to offset part of the costs of the education of SWDs. 611 Funds: used for ages 3-21 6119 Funds: used for ages 3-5 BVCS grant awards for 2019-2020 School year 611: \$ 126,735 619: \$ 8,089	e
				276

Questions

